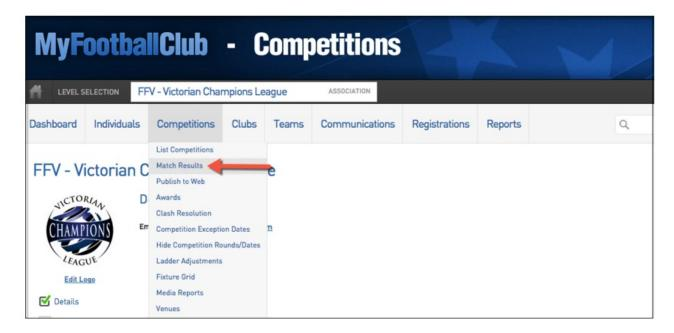


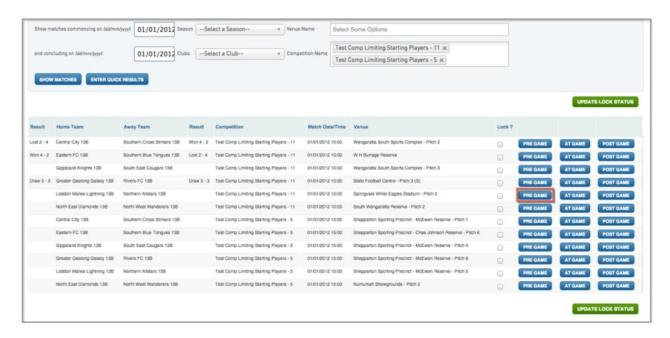
Football: Define Starting Team

Last Modified on 22/04/2024 3:13 pm AEST

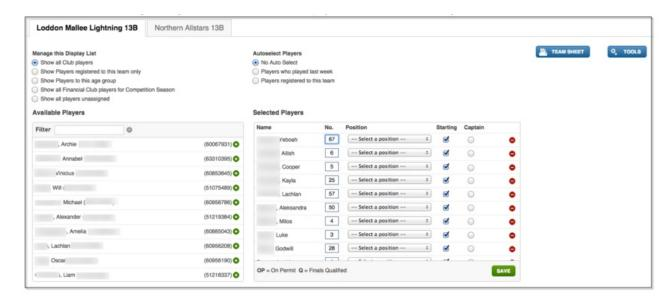
1. Hover over 'Competitions' and click 'Match Results'.



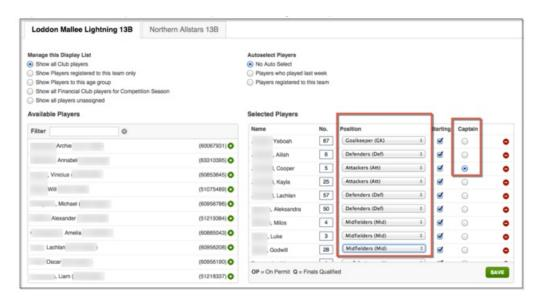
2. Find the specific game you wish to edit and click the pre-game' button.



3. Under Available Players click the green plus button to add players to a team. In the Selected Players section of the Pre Game screen, next to each player there is a checkbox under the heading "Starting". Select the check-box for each player that is defined in the Starting Team.



4. Under the Selected Players section there is the option to choose a player position and Captain. Next to each player there is a radio button to indicate who the Captain is and also a drop down list to select positions including Goalkeeper.



Please Note:

- -Not selecting a Captain or Goalkeeper will provide an automated warning pop-up message.
- -Ensure Player numbers are entered.