



Making a page/news only show on certain dates

Last Modified on 11/11/2015 8:19 am AEDT


1. While editing a Page or another item you will see a section titled 'General options'.



2. Click the Checkbox under 'Start:', a date will appear beside it.



3. Alter this date to the date you want the page / news article etc. to begin appearing.



4. To stop the page / news article etc. appearing click the checkbox under 'Stop:' and enter the date you want the page to stop showing.



Related Articles

[template("related")]