

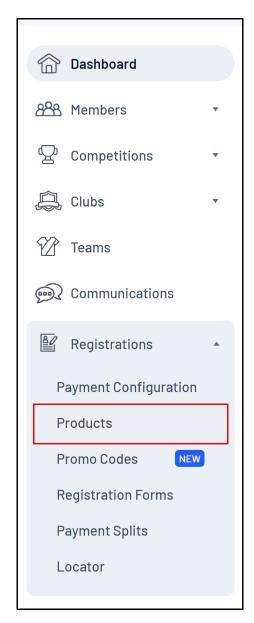
## How do I remove product items from a product?

Last Modified on 12/03/2024 12:33 pm AEDT

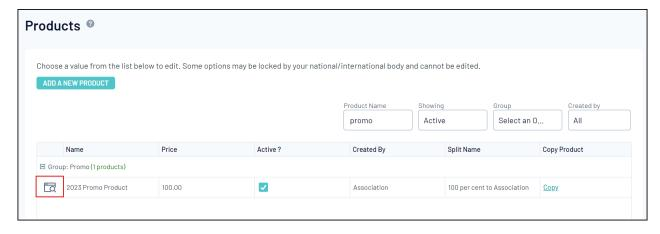
After creating a product with product items, administrators can remove a product item if they wish to display it when members select the product on the registration form.

To remove product items from a product:

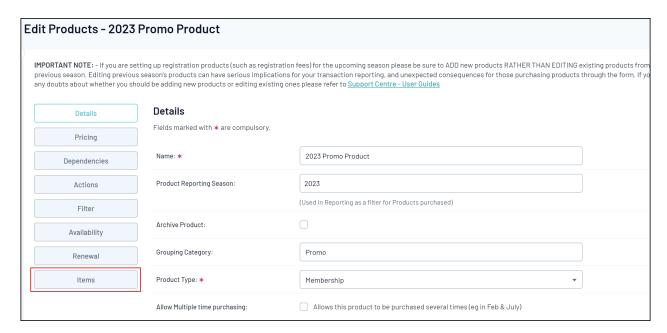
1. In the left-hand menu, click **Registrations > PRODUCTS** 



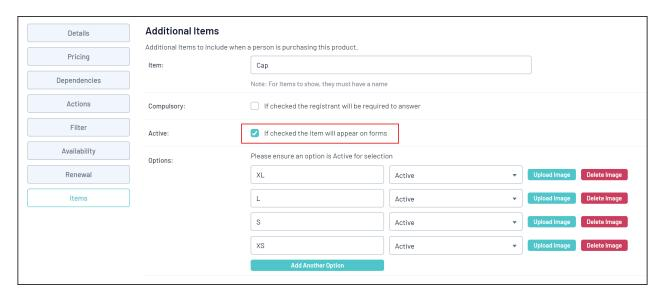
2. **EDIT** the relevant product



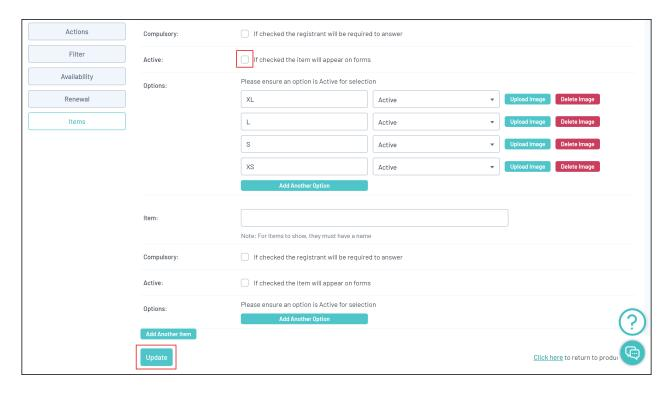
## 3. Go to the ITEMS tab



## 4. Untick the ACTIVE checkbox against the relevant product item



## 5. Click **UPDATE**



The particular product item will now no longer be visible when a member selects this product within a registration form.